



Example products

SCHAEFFLER

### Foreword

#### Competence in agricultural engineering

Robust and reliable bearing arrangements are absolutely necessary in order to achieve long term operation of agricultural machinery and rapid, problem-free working in the fields. The environmental conditions place high requirements on bearing manufacturers. Contamination, shocks, stone impacts, aridity and moisture, together with ever-increasing performance levels, require machine parts that are adequately protected against these environmental influences.

The experts at Schaeffler have decades of experience in the development of bearing arrangements for difficult operating conditions. For our customers in agricultural engineering, we offer a highly developed product range including suitable bearing arrangements for a very wide variety of applications.

Competence in agricultural engineering: we define this as products matched to the applications and the appropriate service.

For applications in agricultural engineering, Schaeffler has solutions giving major customer benefits, such as:

- flanged housing units with anti-corrosion protection
- maintenance-free plough disc bearing arrangements (system solutions)
- insert bearing units protected against shocks and contamination
- four point contact bearings with particularly high tilting rigidity for seed discs.

In addition, there are a large number of special solutions to fulfil a very wide range of requirements.

The experts at Schaeffler offer competent advice in all phases of the product life cycle. The product selection and advice system **medias**<sup>®</sup> for rolling bearings, plain bearings and linear guidance systems makes it possible to call up technical data on the products, carry out calculations according to catalogue standards and load CAD data directly into the design.

As a calculation service, Schaeffler offers FEM analyses, dynamic simulations and shaft calculation using BEARINX.

In addition, we offer competent advice on lubrication technology when it comes to identifying the correct lubrication for rolling bearings. With the demand for agricultural machinery with increasing energy efficiency, friction in bearing arrangements plays an important role. Our service function Tribology devotes itself to finding ways of minimising this friction and thereby minimising wear.

The extensive service portfolio from Schaeffler is rounded off by special materials and surface coatings.

### Service portfolio

Technical and economic

leadership

### for agricultural machinery

		Page
Product overview	Bearing arrangements for tillage and harvesting	4
Features	Four point contact bearings for seed discs	6
	Angular contact ball bearing units for seed discs	7
	Flanged housing units for plough discs	8
	Flanged housing units for drums	10
	Flanged housing units for harvesters	11
	Tapered roller bearings and angular contact ball bearings for universal application	12
	Sealing	13
	Lubrication	15
	Operating temperature	15
	Suffixes	15
Design and safety guidelines	Compensation of static misalignments	16
Dimension tables	Four point contact bearings and angular contact ball bearing units for seed discs	18
	Flanged housing units for plough discs, sheet steel housing and square bore	20
	Flanged housing units for plough discs, machined housing and shaft stud, ready-to-fit system	22
	Flanged housing units for drums, two-bolt and four-bolt flanged housing units	24
	Flanged housing units for harvesters	26
	Tapered roller bearings, open or sealed	28
	Angular contact ball bearings, sealed	30

### Product overview


# Bearing arrangements for tillage and harvesting

Four point contact bearings and angular contact ball bearings for seed discs



WB0

TILL



TRV..-IA02

Flanged housing units for plough discs









# Flanged housing units for drums IBBU..-IA03 RCJT..-IA03

RCJ..-IA03



to the total of to



Flanged housing units for harvesters

RMEY ..- IA04

Z-578396.TR2U1

TME..-IA04



F-803775

00019041



Tapered roller bearings and angular contact ball bearings For universal application



Further information can be found at

**Features** The following sections describe selected bearing arrangements for use in machinery for tillage and harvesting. Bearing arrangements for seed discs, plough discs, drums and harvesters require seals, see page 13, that give complete protection of the rolling elements against the environmental conditions in agricultural operations.

In addition, Schaeffler develops and manufactures further products for agricultural engineering use in consultation with the customer.

**Further information** 

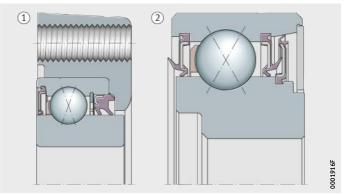
#### Four point contact bearings for seed discs

Four point contact bearings belong to the family of single row angular contact ball bearings and therefore require significantly less space in an axial direction than double row designs.

Seed disc bearings are of a compact design and have a special sealing concept that protects the rolling bearing system against contamination and moisture, *Figure 1*.

The rolling elements are guided by plastic cages.

www.schaeffler.de/agricultural\_engineering.



#### IBBU..-IA01 KLX..-IA01

 Double lip seal
Inner ring with increased capacity possible

> *Figure 1* Four point contact bearing with multiple lip seal

> > Axial load capacity in both directions

In the case of four point contact bearings, the raceways of the inner and outer rings are ground to a gothic arch profile. They are therefore suitable for supporting axial forces, radial forces and tilting moments.

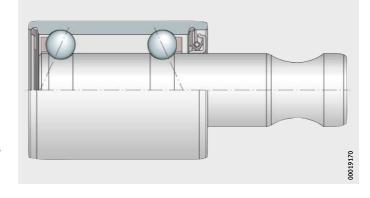
**Preload** The radial internal clearance of these bearings is limited. In general, these bearings are axially clamped against the seed disc and run almost free from clearance in operation. Tight press fits in the housing and on the shaft should therefore be avoided.

## Lubrication Four point contact bearings for seed discs are supplied from the factory already filled with the maximum possible grease quantity. No provision is made for relubrication.

### Angular contact ball bearing units for seed discs

The ready-to-fit bearing unit WB0..-IA01 for the trailing wheel of a seed drill belongs to the family of double row angular contact ball bearings. It has effective protection against contamination by means of a cover and a spring-preloaded cartridge seal, *Figure 2*.

The design of the bearing unit facilitates an economical adjacent construction, short mounting times, freedom from maintenance due to the large grease cavity and a long operating life.



WB0

Figure 2 Bearing unit in the trailing wheel of a seed drill

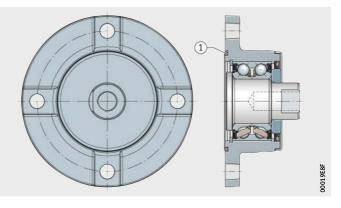
#### Flanged housing units for plough discs

The machined flanged housing units for plough discs constitute a system solution with high load capacity and tilting rigidity that requires only simple screw mounting on the machine frame and the plough disc, *Figure 3*. The plough disc can be easily changed at the operating location within a few minutes.

Due to the split inner rings, a larger number of rolling elements can have an effect than in the case of conventional angular contact ball bearings. In combination with the large contact angle, the working forces and moments involved in operation can be reliably supported. The rolling elements are guided by plastic cages.

The unit comprises the following components:

- machined housing
- integrated screw mounting stud including stop face for location in the adjacent construction
- double row angular contact ball bearing with split inner ring
- protective shield
- ring for location of the seal
- separate seal.

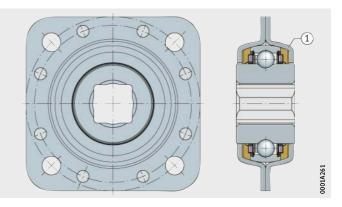


1 0 ring

Figure 3 Flanged housing units for plough discs

### Flanged housing units with sheet steel housing

The two sheet steel halves are riveted together, *Figure 4*. The unit is positioned on a square section shaft by means of spacers. The sheet steel halves protect the seal system against mechanical damage and, in addition, form a prechamber for grease.



1 Prechamber greased

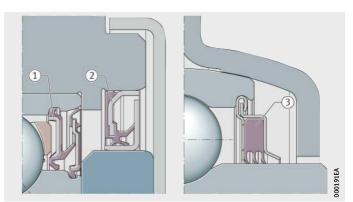
Figure 4 Four-bolt flanged housing unit with sheet steel housing and square bore

Preload

Once the bearing system is mounted, it operates almost free from clearance.

**Sealing** Housing units for plough discs are sealed on both sides by means of a triple lip seal. In the case of flanged housing units with a machined housing, the side facing contamination is additionally protected by means of a highly effective, triple lip cartridge seal, *Figure 5.* 

The seals are additionally protected by a steel plate against mechanical damage and high pressure cleaning equipment.



Multiple seal
Cartridge seal
T seal

*Figure 5* Integrated multiple seal with additional cartridge seal

Lubrication

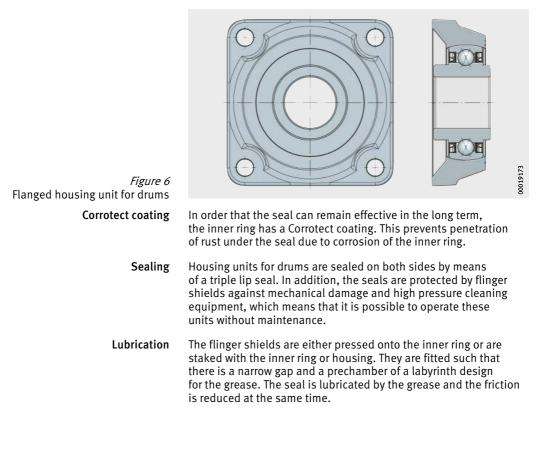
Grease prechambers provide lubrication of the seal lips and thus prevent dry running.

### Flanged housing units for drums

Flanged housing units for drums comprise a machined cast housing and a self-aligning bearing as well as additional flinger shields, *Figure 6.* 

In general, the housings are made from spheroidal graphite cast iron. They are designed for the high requirements present at the operating location. They can securely support shock loads.

Due to the spherical shape of the outer ring, the bearing can align itself during mounting of the unit. As a result, small misalignments can be compensated.

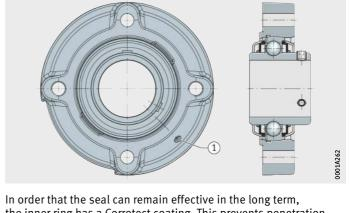


#### Flanged housing units for harvesters

Flanged housing units for harvesting generally comprise a machined cast housing and a self-aligning bearing, *Figure 7*.

The housings are normally made from spheroidal graphite cast iron. They are designed for the high requirements present at the operating location. They can securely support shock loads.

Due to the spherical shape of the outer ring, the bearing can align itself during mounting of the unit. Slight misalignments can thus be compensated.



1 Threaded hole in housing

Figure 7 Flanged housing unit for harvesting Corrotect coating

the inner ring has a Corrotect coating. This prevents penetration of rust under the seal due to corrosion of the inner ring.

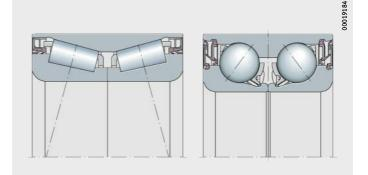
Sealing Housing units for harvesters are normally sealed on both sides by means of a triple lip seal. In addition, the seals are normally protected by flinger shields against mechanical damage and high pressure cleaning equipment.

Lubrication Most units are designed with a threaded hole in the housing and can thus be relubricated by means of an appropriate lubrication nipple. Relubrication of the bearing is facilitated where necessary by means of two lubrication holes offset by 180° in the outer ring.

### Tapered roller bearings and angular contact ball bearings for universal application

Double row tapered roller bearings or angular contact ball bearings with high load capacity are available with or without seals, *Figure 8*. The bearings are intended for universal application, for example in mowers, in rotary harrows or as fan bearings.

- The individual parts of the sealed bearings are as follows:
- outer ring
- split inner ring
- rolling elements (ball or tapered roller)
- cage made from plastic or steel
- efficient seals
- grease filling.



Z-578396 F-803775

*Figure 8* Tapered roller bearing and angular contact ball bearing

> Axial load capacity in both directions

Due to the design of the rolling element raceways with their high raceway shoulders, the large contact angle and the increased number of rolling elements, these bearings have a higher load capacity than angular contact ball bearings of the standard series with a single piece inner ring.

The large contact angles ensure high tilting rigidity in operation. These facilitate the support of high moment loads.

**Preload** The inner rings of the bearings must be axially clamped so that the almost clearance-free running required in operation is achieved.

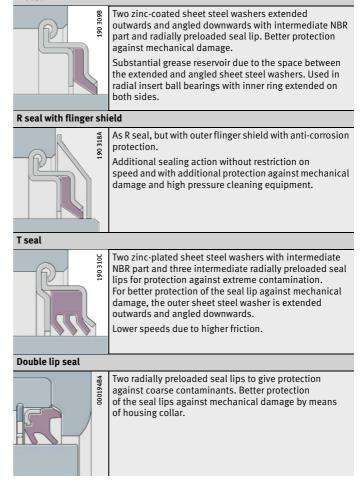
Sealing The open bearings are particularly suitable for applications with oil lubrication such as those in bearing arrangements in plough discs with slip ring seals.

The sealed bearings have reliable, multiple lip seals.

**Sealing** Some seals for agricultural engineering are of a multi-piece design, see table. This concept offers, due to the rigidly rolled-in sheet steel washer, optimum seating in the bearing as well as concentric alignment of the seal lip to the inner ring.

#### Seal types

R seal



#### Seal types (continued)

Sealing cartridge Cartridge seal with two L-section rings made from 00019185 corrosion-resistant steel and moulded, triple seal lip. L-section rings are located on the inner ring and outer ring. The inner seal lip, main seal lip and axial seal lip are preloaded. Between the three seal lips, grease ensures lubrication and additional protection against contamination. Sealing cartridge with protective shield Design as normal cartridge seal but supplemented 940 by a protective shield to protect the bearing against high 0001 pressure cleaning equipment and mechanical damage. Combined sealing washer and flinger shield Composite unit comprising two seals. The outer seal 186 000191 is anchored in the inner ring, the inner seal is anchored in the outer ring. A preloaded axial seal lip connects the two individual radial seals. This combined seal has low friction. Combined sealing washer and flinger shield with protective shield Design as normal sealing washer and flinger shield but supplemented by a protective shield to protect 0001 the bearing against high pressure cleaning equipment and mechanical damage. Sealing cartridge with annular spring Design as cartridge seal. In addition, the inner seal lip 000194C7 is subject to constant preload by an annular spring. Sealing cartridge with annular spring Cartridge seal with three contact seal lips and a gap seal. In addition, the inner seal lip is subject to constant 0001 preload by an annular spring.

Lubrication In general, bearing arrangements in the tillage sector cannot be relubricated. However, relubrication of the bearings in the harvesting sector may be necessary. A suitable solution is a lithium soap grease with a base oil viscosity ISO VG 68 or higher, for example the rolling bearing grease MULTITOP or MULTI2.

Relubrication should be carried out with the bearing rotating and still warm from operation in order to achieve good replacement and distribution of grease.

#### Operating temperature



Open bearings can be used at operating temperatures from -20 °C to +120 °C. Sealed bearings are suitable for operating temperatures from -20 °C to +100 °C, restricted by the grease and seal material.

#### Suffixes

Suffixes for available designs, see table.

Available designs

Suffix	Description	Design
IA01	Four point contact bearings and angular contact ball bearings for seed discs	Standard
IA02	Flanged housing units for plough discs	
IA03	Flanged housing units for drums	
IA04	Flanged housing units for harvesters	

#### Design and safety guidelines Compensation of static misalignments

Bearings with a spherical outside surface of the bearing outer ring, fitted in housings with a concave bore, can compensate for static misalignment of the shaft or housing, *Figure 9* and *Figure 10*: For units with a lubrication groove in the housing and a lubrication

hole in the radial insert ball bearing, the following applies: Up to ±2,5°, the units can be relubricated.

- Between ±2,5° and ±5°, the facility for relubrication is
- dependent on the specific unit. Please contact us in this case.
- Above  $\pm 5^{\circ}$ , relubrication is no longer possible.

ļ

The units must not be used to support swivelling or tumbling motion in dynamic operation.

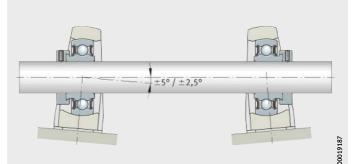
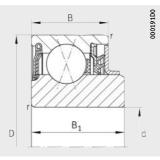


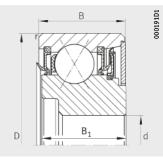
Figure 9 Compensation of static housing misalignment



*Figure 10* Compensation of static shaft misalignment

### Four point contact bearings and angular contact ball bearing units for seed discs



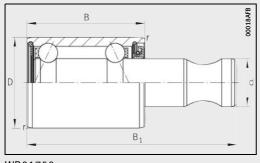


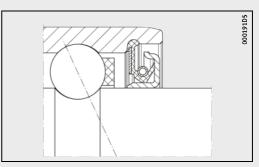
KLX16,027X45,225X18,67

KLX16,027X60X23

Dimension table · Dimensions in mm									
Designation	Mass	Dimensions							
	m	d	D	В					
	kg								
KLX13X40X18,3-IA01	0,09	13	40	12					
WB01750	0,184	15,88	30	38,8					
KLX16,027X45,225X18,67-IA01	0,134	16,027	45,225	15,454					
KLX16,027X60X23-IA01	0,334	16,027	60	23					
IBBU-16,027X73X20-IA01 <sup>1)</sup>	0,267	16,027	73	20					
SKL-16,3X40X44-IA01 <sup>1)</sup>	0,225	16,3	40	39					

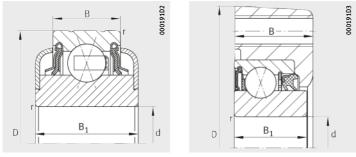
<sup>1)</sup> Available by agreement.





WB01750

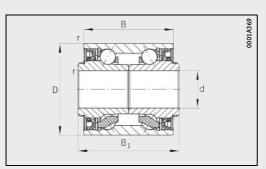
WB01750, seal



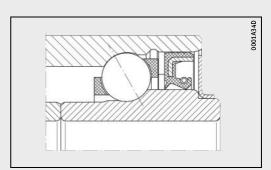
KLX13X40X18,3

IBBU-16,027X73X20

		Basic load ratings	
B <sub>1</sub>	r		stat. C <sub>0r</sub>
	min.	Ν	Ν
18,3	0,6	15 000	9 200
69	1,8×12°	6 300	2 600
18,67	0,8	20 000	12700
22,5	1,1	31 500	20 200
18,61	0,8	20 000	12700
44	0,6	15 900	11 300



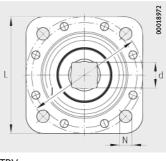


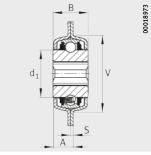


SKL-16,3X40X44, seal

### Flanged housing units for plough discs

Sheet steel housing and square bore

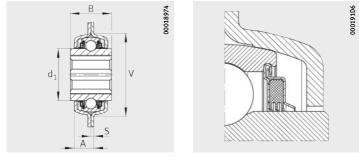




TRV

TRV-28X127X42,9

Dimension table · Dimensions in mm									
Designation	Mass	Dimensions							
	m	d L J N S B							
	≈kg								
TRV-28X127X42,9-IA02	1,28	28	127	127	13,5	3,4	42,9		
TRV-38X140X55,2-IA02	2,5	38	140	140	13,6	4	55,2		



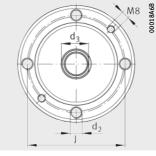
TRV-38X140X55,2

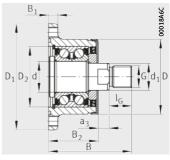
With T seal

			Load carrying capacity of housing	Basic load ratings	
V	A	d <sub>1</sub>	C <sub>Or G</sub>	dyn. C <sub>r</sub>	stat. C <sub>0r</sub>
			Ν	Ν	Ν
95	23,8	57,9	7 700	32 500	20 400
113	26,4	69,77	9 800	43 500	29 000

### Flanged housing units for plough discs

Machined housing and shaft stud Ready-to-fit system

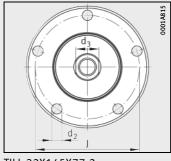




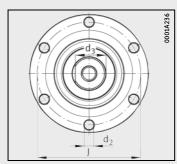
TILL-28X117X97

TILL-28X117X97

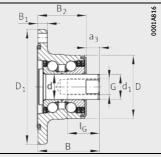
Dimension table · Dimensions in mm										
Designation	Mass	Dimensi	Dimensions							
	m	d	d D D <sub>1</sub> D <sub>2</sub> J d <sub>1</sub> d <sub>2</sub> d <sub>3</sub>							
	≈kg									
TILL-28X117X97	2,44	34	82	117	67	98	28	M12×1,25	25,5	
TILL-32X145X77,2	2,88	32	80	145	-	123	32	12,1	29,5	
TILL-34,9X169X82	4,12	<b>42</b> 91 169 75 133,35 34,9 13,5 31								
TILL-45X161X134	5,2	45	94	161	96,3	139,7	45	12,7	41	



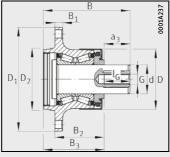
TILL-32X145X77,2



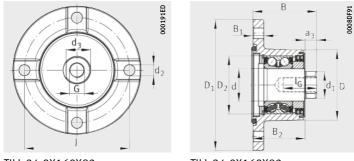
TILL-45X161X134



TILL-32X145X77,2



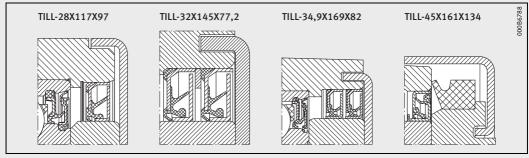
TILL-45X161X134



TILL-34,9X169X82

TILL-34,9X169X82

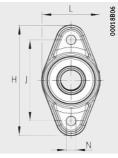
							Basic load ratings	
В	B <sub>1</sub>	B <sub>2</sub>	B <sub>3</sub>	G	I <sub>G</sub>	,	dyn. C <sub>r</sub> N	stat. C <sub>Or</sub> N
97	10,5	55	-	M22×1,5	25	17	42 500	36000
77,2	12	60,7	-	M20×1,5	40	16,5	56 000	44000
82	14	67	-	3/4"-16 UNF	40	15	51 000	45 500
134	12	79	97	M24×2	40	37	144 000	219000



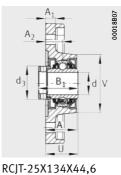
Selection of sealing concepts

### Flanged housing units for drums

Two-bolt and four-bolt flanged housing units



RCJT-25X134X44,6 RCJT-35X155X39,9

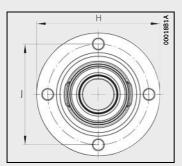


- A1 A2 B d d
- RCJT-35X155X39,9

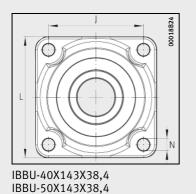
Dimension table · D	)imensions in mm

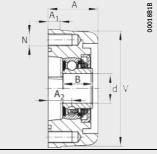
Designation	Mass	Dimensior	Dimensions					
	m	d	L	Н	A <sub>1</sub>	Ν	В	U
	≈kg							
IBBU-25X100X42-IA03	1,6	25	-	100	10	M10	25	-
RCJT-25X134X44,6-IA03	0,89	25	70	134	11	11,5	-	36,5
IBBU-35X125X40-IA03	1,83	35	-	125	20	M12	28,4	-
RCJT-35X155X39,9-IA03	1,05	35	92	155	12,5	14	28,4	39,9
RCJ-35X118X39,1-IA03	1,45	35	118	-	12,5	14	37,7	39,9
IBBU-40X143X38,4-IA03	2,91	40	143	-	13	17	38,4	38,4
IBBU-50X143X38,4-IA03	2,5	50	143	-	13	17	38,4	-
TCJY-60X175X73,8-IA03	4	60	175	-	16	18	65,1	73,7
IBBU-60X175X73,8-IA03 <sup>1)</sup>	4,1	60	175	-	16	18	65,1	73,7

<sup>1)</sup> Available by agreement only.

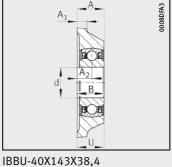


IBBU-25X100X42

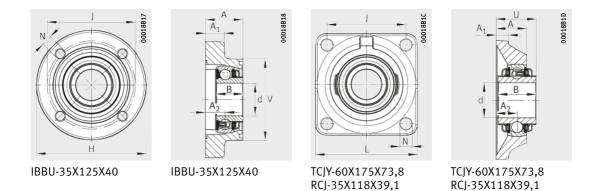




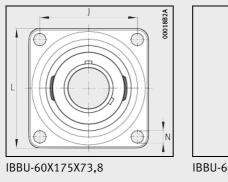
IBBU-25X100X42

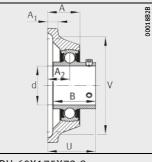


IBBU-50X143X38,4

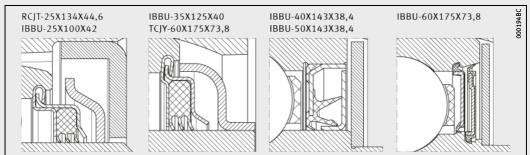


						Basic load ratir	igs
B <sub>1</sub>	J	A <sub>2</sub>	d <sub>3</sub>	A	V	dyn. C <sub>r</sub> N	stat. C <sub>0r</sub> N
-	82	19,8	-	42	98	14000	7 800
44,5	99	19	37,5	35	65	14000	7 800
-	100	21	-	40	88	25 500	15 300
-	130	21	-	30,5	-	25 500	15 300
-	92	21	-	30,5	-	25 500	15 300
_	111	19,2	-	35	-	56000	45 500
-	111	19,2	-	35	-	56000	45 500
-	143	34	-	46	150	52 000	36 000
-	143	34	-	49,5	150	79 000	67 000





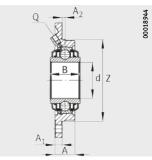
IBBU-60X175X73,8



Selection of sealing concepts

### Flanged housing units for harvesters





RME, RMEO

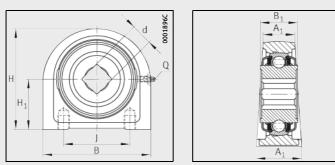


Dimension table · Dimensions in mm								
Designation	Mass	Dimension	Dimensions					
	m	d	Н	H <sub>1</sub>	A <sub>1</sub>	Ν		
	≈kg							
TSHEV-30X150X140-IA04	4	30	140	69,9	60 / 42 <sup>1)</sup>	-		
TME-40X150X60-IA04	2,64	40	150	-	10	13		
IBBU-42X124X48-IA04	0,71	42	124	-	-	-		
RMEO-50X190X49,3-IA04	3,59	50	190	-	12	13		
RMEO-55X200X49,2-IA04	4,5	55	200	-	13	13		
RMEY-60X173X65,2-IA04	4,1	60	183	-	34	14 / M16 <sup>2)</sup>		
RME-60X190X49,3-IA04	3,46	60	190	-	12	13		
RMEO-60X217X98,6-IA04	10,12	60	217	-	18	13		

0001896D

<sup>1)</sup> Base width = 60, head width = 42.

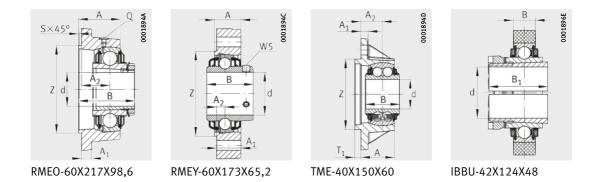
 $^{2)}$  Fixing holes: 2ר14 and 2×M16.



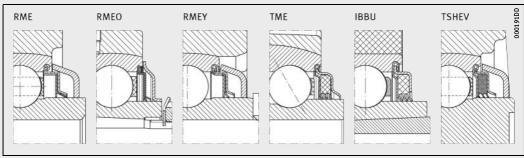
Cast iron housing TSHEV with short base

**TSHEV** 





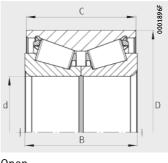
								Basic load ratings	
В	B <sub>1</sub>	J	A <sub>2</sub>	Q	A	T <sub>1</sub>	Z	dyn. C <sub>r</sub> N	stat. C <sub>0r</sub> N
150	49,2	92	-	M8×1	-	-	-	52 000	36 000
46	-	119	29	-	45,25	8	94,7	50 000	37 500
18	48	-	-	-	-	-	-	43 000	37 000
49,2	-	160	5	M8×1	33	-	135	62 000	38 000
49,2	-	170	5	M8×1	36	-	145	72 000	44 500
65,1	-	145	11,5	-	37	-	119,5	52 000	36 000
49,2	-	160	5	$M8 \times 1$	33	-	135	52 000	36 000
100	-	186	50	M8×1	73,5	-	155,5	104 000	68 000

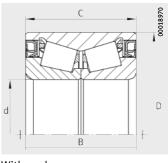


Selection of sealing concepts

# Tapered roller bearings

Open or sealed

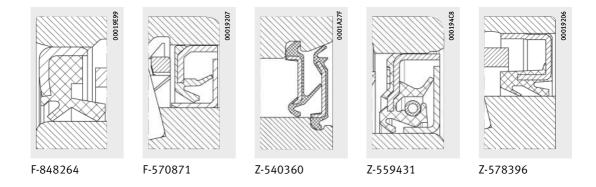




Open

With seals

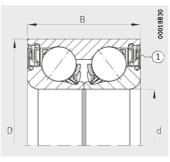
Dimension table · Dimensions in mm						
Designation	Mass	Dimensions				
	m	d	D	В	C	
	≈kg					
F-848264	0,4	25	52	37	37	
F-570871	0,51	35	65	35	35	
Z-540360.06	0,56	39	68	37	37	
F-848266	0,7	40	73	40	39	
F-586741	0,97	40	80	45	44	
F-848243	1,1	45	84	48	48	
Z-559431.03	1,1	47	85	45	45	
Z-578396	1,29	55	90	55	55	



Basic load ratings	Sealing		
dyn. C <sub>r</sub>	stat. C <sub>0r</sub>		
N	Ν		
54 900	70 000	Single piece seal with two lips	
67 000	86 500	Sealing cartridge with two lips	
62 000	91 500	Double seal with three seal lips	
90 000	130 000	-	
110 000	160 000	-	
110 000	171 000	-	
106 000	156 000	Sealing cartridge with three lips	
129 000	236 000	Single piece seal with two lips	

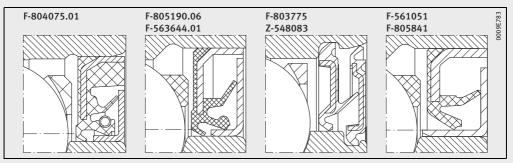
### Angular contact ball bearings

Sealed



With seals ① Various designs

Dimension table · Dimensions in mm							
Designation	Mass	Dimensions			Basic load ratings		Sealing
	m	d	D	В	dyn. C <sub>r</sub>	stat. C <sub>Or</sub>	
	≈kg				Ν	Ν	
F-803775	0,53	34	67	37	42 500	36 000	Double seal
Z-548083	0,6	35	72	33	40 000	31 500	Double seal
F-805841	0,63	38,1	70	37	44000	39 000	Sealing cartridge
F-563644.01	0,76	40	78	40	55 000	48 000	Sealing cartridge
F-561051	0,84	45	82	42	57 000	52 000	Sealing cartridge
F-805190.06	1,25	50	92	50	75000	68 000	Sealing cartridge
F-804075.01	1,49	51	96	50	85000	76 500	Sealing cartridge



Selection of sealing concepts

#### Schaeffler Technologies AG & Co. KG

Georg-Schäfer-Straße 30 97421 Schweinfurt Germany Internet www.schaeffler.de/en E-mail info.de@schaeffler.com In Germary: Phone 0180 5003872 Fax 0180 5003873 From other countries: Phone +49 9721 91-0 Fax +49 9721 91-3435 Every care has been taken to ensure the correctness of the information contained in this publication but no liability can be accepted for any errors or omissions. We reserve the right to make technical changes.

© Schaeffler Technologies AG & Co. KG Issued: 2018, August

This publication or parts thereof may not be reproduced without our permission. TPI 220 GB-D